

Bencent PCB SPD

Features

- Size Design $38.8 \times 16.7 \times 24 \ (\pm 0.5) \ \text{mm}$
- High Current Handling Capability20kA @ 8/20µs
- Fast Response and Long Service Life
- Reliable to Protect Surge Voltage
- Possess SPD Disconnection
- Status indicator contacts
- Impulse Test Classification: class II tests

Application information

Single-phase AC Power

Exterior






BSPD230C20PF-02A

Version: A1 2024-01-04

Order Code: BSPD230C20PF-02A

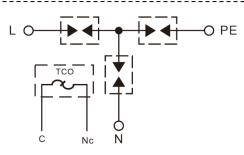
Package (Top View)



Agency Approvals

Icon	Description	
RoHS	Compliance with 2011/65/EU	
HF	Compliance with IEC61249-2-21:2003	
Ø	Mean lead free	

Schematics



Definitions

1, 1.2/50 voltage impulse

Voltage impulse with a nominal virtual front time of $1.2\mu s$ and a nominal time to half-value of $50\mu s$.

2、8/20 current impulse

Current impulse with a nominal virtual front time of $8\mu s$ and a nominal time to half-value of $20\mu s$.

3、Maximum Continuous Operating Voltage

Maximum r.m.s. voltage, which may be continuously applied to the SPD's mode of protection.

4、 Voltage Protection Level (U_p)

Maximum voltage to be expected at the SPD terminals due to an impulse stress with defined voltage steepness and an impulse stress with a discharge current with given amplitude and waveshape.s





BSPD230C20PF-02A Order Code: BSPD230C20PF-02A

Version: A1 2024-01-04

Bencent PCB SPD

5, Nominal Discharge Current (I_n)

Crest value of the current through the SPD having a current waveshape of 8/20.

6, mode of protection

An intended current path between terminals, that contains one or more protective

components, for which the manufacturer declares a protection level.

 $7\ensuremath{\,{\scriptstyle \sim}}$ follow current interrupting rating $\,I_{\rm fi}$

Prospective short-circuit current that an SPD is able to interrupt by itself.

8. Degrees of protection provided by enclosure (IP code)

The extent of protection provided by an enclosure against access to hazardous parts, againstingress of solid foreign objects and/or against ingress of water (see IEC 60529).

9、Dielectric withstand

The dielectric withstand of the housing of the SPD shall be sufficient with respect to insulation breakdown and protection against direct contact.

Electrical Parameter

		Technical Parameters		
Technical Feature	Test connection	Test conditions	criterion	
Rated operating voltage U_n	L→N/L→PE/N→PE	230 V _{AC}		
Maximum continuous operating voltage $U_c^{(1)2)}$	L→N/L→PE/N→PE	320 V _{AC}		
Normal operating leakage current	L→N/L→PE/N→PE	$320V_{AC}$ 2min	≤100uA	
Nominal discharge current In ³⁾	L→N/L→PE/N→PE	8/20µs 15Time	20 kA	
Impulse Spark-over Voltage	L→N/L→PE/N→PE	1kV/μs	≤2.5 kV	
Front of wave spark-over voltage $U_p^{3)}$	L→N/L→PE/N→PE	1.2/50µs,6kV	≤2.5 kV	
Dielectric withstand	C/Nc→L/N/PE	$4500 \ V_{\rm DC} \ 60s$	No evidence of breakdown or flashover	
Modes of protection	/	L-N、L-PE、N-PE		
Remote signaling failure manifestation	C→Nc	normal failure	Short circuit open circuit	
Follow current extinguishing capability ³⁾	$L \rightarrow N/L \rightarrow PE/N \rightarrow PE$	$320V_{\rm AC}$	≥500 A	
Operating and storage Temperature	/	-40 ~ +85 °C		
TCO failure temperature	/	≥1 50 °C		
IP Code	/	IP20		
Housing material ³⁾	/	UI	.94 V0	

1) At delivery AQL 0.65 level II ISO 2859

2) In ionized mode

3) Terms and current waveforms in accordance with GB/T 18802.1-2011, IEC 61643-11: 2011.



BSPD230C20PF-02A

Version: A1 2024-01-04

Order Code: BSPD230C20PF-02A

Bencent PCB SPD

Part Numbering System

B SPD 230 C 20 P F - 02 A

- (1) (2) (3) (4) (5) (6) (7) (8) (9)
- (1) Bencent
- (2) SPD Surge Protective Device
- (3) Nominal Voltage: 230VAC
- (4) SPD Classification: C
- (5) Nominal Discharge Current: 20kA
- (6) P Surge Protective Device Installed on PCB
- (7) F Full mode protection
- (8) "02" means the special structure of this type
- (9) Indicates the upgraded version of the same series of

products

Environmental ReliabilityCharacteristics

Body Material	Ceramics Iron-nickelelectrode
	Ероху
Terminal	

Product Characteristics

Material

Tinned Copper Wire

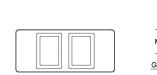
Testing items	Technical standards	
High Temperature Storage Test	Temperature: 85℃ Time:2H	
Low Temperature Storage Test	Temperature: -40°C Time:2H	
Thermal Cycle test	Temperature:-40~85°C Cycle:5	
Vibration	Frequency: 10Hz~55Hz Acceleration: 20m/s ² (2g) Direction of vibration: x/y/z Time: 30min	
Resistance of soldering heat	Temperature: 260±5°C Time of dip soldering: 10s, 1time	

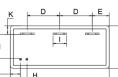
Note: Up-screen program can be specified by customer's request via contacting Bencent service

Solderability test

Saldarahility	Solder Pot Temperature:	245℃±5℃	
Solderability	Solder Dwell Time:	4-6 seconds	

Product Dimensions



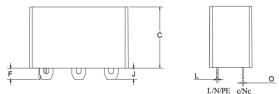


bottom view

side view

vertical view

front view



Code	Size (mm)	Code	Size (mm)
Α	38.80±0.5	Η	2.54±0.2
В	16.70±0.5	Ι	5.40 ± 0.1
С	24.00±0.5	J	4.00-4.50
D	12.7±0.5	Κ	3.3±0.5
Е	6.7±0.8	L	0.5 ± 0.1
F	4.00-4.50	Μ	9.6±0.2
G	4.0±0.5	0	0.64 ± 0.05

www.bencent.com.cn Specifications are subject to change without notice. Customers should verify actual device performance in their specific applications

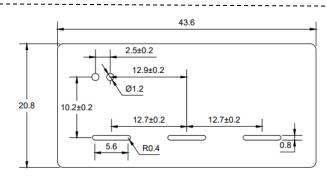


BSPD230C20PF-02A Order Code: BSPD230C20PF-02A

Version: A1 2024-01-04

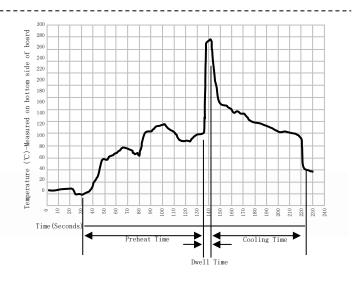
Bencent PCB SPD

PCB Top Drilling Layer



Wave Solderingprofile

Wave Soldering Condition		Pb-Free assembly	
Due	Temperature Min	100°C	
Pre Heat	Temperature Max	150°C	
incat	Time (min to max)	60 – 180 secs	
Solder Pot Temperature		270°C Max	
Solder Dwell Time		2-5 seconds	



Marking on Product

Main marking	Remote signaling marking		
BSPD230C20PF-02A Un 230V ~ Uc 320V ~ In 20kA(8/20) 1 Up 2.5kV(1.2/50us,6kV) L N PE	XXXXX NC C		
Remark:yyww means year and week of production.	Remark: xxxxx A variable-length numeric code that represents the batch code of a product and is used only for information product tracking within the company.		



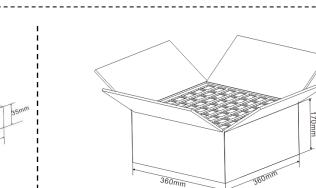
BSPD230C20PF-02A Order Code: BSPD230C20PF-02A

Version: A1 2024-01-04

Bencent PCB SPD

350mm

Package Information



Outline	Per Dish			arton Size(mr	n)
Outime	(PCS)	(PCS)	L	W	Н
Skin packing	60	240	360	360	170

3500